Howard University Digital Howard @ Howard University

Department of Biology Faculty Publications

Department of Biology

1-1-1933

Studies In The Indole Series. I. The Synthesis Of Alpha-Benzylindoles

Julian L. Percy

Josef Pikl

Follow this and additional works at: http://dh.howard.edu/bio_fac Part of the Life Sciences Commons

Recommended Citation

Percy, Julian L. and Pikl, Josef, "Studies In The Indole Series. I. The Synthesis Of Alpha-Benzylindoles" (1933). *Department of Biology Faculty Publications*. Paper 30. http://dh.howard.edu/bio_fac/30

This Article is brought to you for free and open access by the Department of Biology at Digital Howard @ Howard University. It has been accepted for inclusion in Department of Biology Faculty Publications by an authorized administrator of Digital Howard @ Howard University. For more information, please contact lopez.matthews@howard.edu.

[Reprint from the Journal of the American Chemical Society, 55, 2105 (1933).]

[CONTRIBUTION FROM THE CHEMICAL LABORATORY OF HOWARD UNIVERSITY]

Studies in the Indole Series. I. The Synthesis of Alpha-Benzylindoles

By Percy L. Julian and Josef Pikl

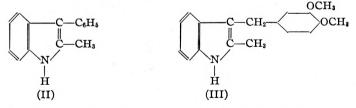
The present investigation was carried out for the purpose of developing a method for preparing α -benzylindole (I) and certain of its derivatives containing substituents in the phenvl group (A).

These indoles are of interest to us in connection with work on the structure of certain of the *Angostura* alkaloids.

The usual methods for synthesizing alphasubstituted indoles are due to Fischer and to

Madelung and Verley. The method of Fischer,¹ based on the elimination of ammonia from the phenylhydrazones of ketones is excellent for the preparation of indoles containing either a methyl or a purely aryl group in the alpha position. It is questionable, however, whether the Fischer method when applied to α -alkyl indoles other than α -methyl indoles, actually yields products of this structure.² It is certain that the Fischer synthesis when applied to the phenylhydrazone of methyl benzyl ketone, which might be expected to yield α -benzylindole (I), furnishes not the desired indole but instead α -methyl- β -phenylindole (II).³ Similarly the Fischer synthesis when applied to the phenylhydrazone of methyl- 3,4-OCH₃ dimethoxyphenylethyl ketone, CH₃COCH₂CH₂ OCH₃, furnishes α -

methyl- β -(3,4-dimethoxy)-benzylindole (III).⁴



The method of Madelung,⁵ which was modified by Verley,⁶ consists in the elimination of a molecule of water from the acyl derivatives of *o*-toluidines. This method, while satisfactory for the preparation of indoles with a purely aliphatic group in the alpha position, has been found to be inapplicable to the preparation of indoles of the type we desired.⁴

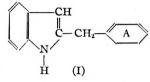
(1) Fischer and Hess, Ber., 17, 559 (1884).

(2) Hollins, "Synthesis of Nitrogen Ring Compounds," D. Van Nostrand Co., New York, 192 . p. 96.

(4) Julian, Dissertation, Vienna, 1931.

(5) Madelung, Ann., 405, 58 (1914).

(6) Verley, Bull. soc. chim., [4] 35, 1039 (1924); [4] 37, 189 (1925).

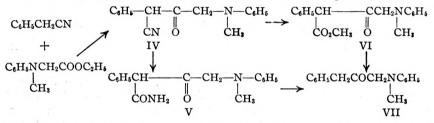


⁽³⁾ Trenkler, Ann., 248, 106-113 (1888).

Vol. 55

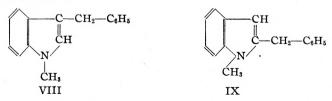
Since, then, the customary methods of synthesizing α -substituted indoles are not applicable to the preparation of α -benzylindoles, we developed a synthesis of this type of indole based on the following considerations.

 α -Halogenated and α -hydroxy ketones yield indoles on being heated with arylamines.⁷ According to accepted views as to the course of this reaction (Bischler, Ref. 7) one should expect to secure α -benzylindoles from ketones of the type RCH₂COCH₂X where R is a phenyl or substituted phenyl group and X is either a halogen atom or an arylamino group. Unfortunately neither of these latter two classes of ketones is known and it was necessary first to develop a method of preparing them. Such a method of preparation was worked out in the following fashion



The various stages in this synthesis go smoothly once the proper experimental conditions have been determined. It is necessary to use methylanilinoacetic ester rather than the simpler anilinoacetic ester itself because the latter substance does not condense with benzyl cyanide but instead undergoes self-condensation in the presence of sodium ethylate to a diketopiperazine derivative.8

The methylanilino ketone (VII) on heating with aniline yields as principal product α -benzylindole (I). In addition to (I) we always obtained in varying yields another substance, which proved to be N-methyl- β benzylindole (VIII). The formation of this substance is at odds with the "rule" for the course of the reaction as proposed by Bischler⁷ and generally accepted (compare Hell and Cohen, Ref. 7) and we propose in a later communication to consider in some detail the mechanism of indole formation in this reaction.



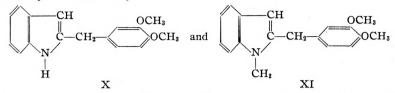
The methylanilino ketone (VII) on similar treatment with methylaniline yielded the N-methyl α -benzylindole (IX).

(7) Möhlau, Ber., 15, 2480 (1882); Fischer, ibid., 21, 1071, 1811 (1888); Woulff, ibid., 20, 428 (1887); Bischler, ibid., 26, 1336 (1893); Hell and Cohen, ibid., 37, 866 (1904).

(8) Vorländer, ibid., 33, 2568 (1900).

May, 1933

We have applied the method to the synthesis of two other derivatives of α -benzylindole, namely



To obtain the derivatives (X) and (XI) the only variant in the procedure we have outlined consists in the replacement of benzyl cyanide in the initial condensation by 3,4-dimethoxyphenylacetonitrile.

The α -benzylindoles thus prepared are all colorless crystalline solids. They show the characteristic properties of alpha-substituted indoles. Thus they develop color on exposure to light and air, they give the pineshaving reaction and they are weak bases which yield brick-red picrates.

Experimental Part

N-Methylanilinoacetobenzyl Cyanide (IV).—A mixture of 48 g. of N-methylanilinoacetic ester and 29 g. of benzyl cyanide was added slowly to a solution of 8.5 g. of sodium in 85 cc. of absolute alcohol. The solution was heated on the water-bath for three hours and then poured into 800 cc. of cold water. The unchanged material was extracted with ether and the nitrile was precipitated by acidification with hydrochloric acid. The yield of crude nitrile melting at 115° was 55 g.; recrystallized from methyl alcohol, m. p. 121°.

Anal. Calcd. for C₁₇H₁₆ON₂: C, 77.27; H, 6.10. Found: C, 77.47; H, 6.14.

A solution of the nitrile in methyl alcohol is colored green with ferric chloride. The hydrochloride of the nitrile melts at 165°; upon addition of water to its alcoholic solution, the nitrile is precipitated.

Phenyl N-Methylanilinoacetoacetamide (V).—Attempts to convert the nitrile (IV) into the amide with concentrated hydrochloric acid were unsuccessful, the main product being a high melting substance (245°) , difficultly soluble in ordinary solvents. The desired amide was obtained in satisfactory yield by the following procedure.

A solution of 10 g. of nitrile in 300 cc. of 90% sulfuric acid was heated for one hour at 125°. After cooling it was poured onto ice and the major portion of the sulfuric acid neutralized with sodium carbonate, whereupon 9.5 g. of the amide precipitated out. It was fairly pure and after one recrystallization from methyl alcohol melted sharply at 141°.

Anal. Calcd. for C₁₇H₁₈O₂N₂: C, 72.34; H, 6.43. Found: C, 72.74; H, 6.63.

 α -N-Methylanilino- α' -phenylacetone (VII).—A solution of 15 g. of amide in 500 cc. of 5% hydrochloric acid was heated on the water-bath for four hours. A small quantity of oil separated, which was filtered off, the filtrate cooled, a large quantity of ether added, and neutralized with soda. About 0.5 g. of the 245° compound, described under the amide, separated. On evaporation of the ethereal solution, 11.8 g. of an oil remained which soon crystallized on standing in a cool place. On fractionating in high vacuum (0.05 mm., temp. of air-bath 180–190°), 10.0 g. of pure product was obtained which separated from ether-petroleum ether in long colorless prisms melting sharply at 37°.

The ketone is very sensitive toward atmospheric oxygen and in the course of a day is converted into a brown liquid if left open and exposed to air. Sealed in a vacuum, it

2107

remained for months without the slightest deterioration even on constant exposure to light.

Anal. Calcd. for C₁₆H₁₇ON: C, 80.33; H, 7.10. Found: C, 80.43; H, 7.08.

The oxime was prepared from equal quantities of hydroxylamine hydrochloride and ketone in alcoholic solution. After an hour's standing water was added and the oxime precipitated; recrystallized from alcohol, m. p. 119°.

Anal. Calcd. for C₁₆H₁₈ON₂: C, 75.59; H, 7.08; N, 11.00. Found: C, 75.48; H, 7.12; N (Micro-Pregl), 10.88.

 γ -N-Methylanilino- α -phenylacetoacetic Methyl Ester (VI).—A solution of 25 g. of nitrile in 125 cc. of absolute methyl alcohol was saturated with dry hydrogen chloride at 0°. The hydrochloride of the nitrile which almost immediately separated gradually passed into solution on continued introduction of the gas. The solution was allowed to stand for ten to twelve days at room temperature, the ammonium chloride which had separated was filtered off and the filtrate allowed to evaporate slowly to dryness in a vacuum over potassium hydroxide. On taking up the resinous mass in alcohol and adding ether, 6.5 g. of the hydrochloride of the ester crystallized out; recrystallized from methyl alcohol, m. p. 158°.

Anal. Calcd. for C₁₈H₂₀NO₃Cl: C, 64.75; H, 6.04. Found: C, 64.75; H, 5.95.

From the alcoholic solution of the hydrochloride the free ester was precipitated with water. It melted at 73° .

Anal. Calcd. for C₁₈H₁₉NO₃: C, 72.68; H, 6.43. Found: C, 72.55; H, 6.43.

The mother liquors were taken up in 900 cc. of 5% hydrochloric acid, heated on the water-bath for one and a half hours, and worked up in a manner similar to that employed on hydrolysis of the amide. In this way 7 g. of ketone melting at 37° was obtained along with 3.2 g. of the 245° compound already mentioned. The pure hydrochloride of the ester gave the ketone (VII) in especial purity, on hydrolysis with 5% hydrochloric acid. The constitution of our ketone is therefore well established through its production from ester and amide and its conversion into the oxime.

 α -Benzylindole (I).—A mixture of 8 g. of ketone (VII), 30 g. of aniline, and 5.4 g. of aniline hydrochloride was heated to boiling for twenty minutes in a metal bath. Noticeable evolution of water took place. The mixture was cooled, treated with water and extracted with ether. The ethereal solution was shaken several times with 2.5% hydrochloric acid to remove the aniline. The residue on evaporation consisted of crystals mixed with a small quantity of oil. For purification the product was distilled in high vacuum (0.05 mm., temp. of air-bath, 170–180°). In this manner 4.8 g. of indole was obtained, which on recrystallization from petroleum ether melted sharply at 86°.

Anal. Calcd. for $C_{15}H_{13}N$: C, 86.95; H, 6.28; N, 6.76. Found: C, 87.14; H, 6.02; N, (Micro-Pregl) 6.68.

If the melted indole is slowly cooled and then again melted, it liquefies sharply at 75° . If this melt is seeded with a trace of the 86° melting material, the substance crystallizes immediately and then melts sharply at 86° . When the melt is solidified by rapid cooling, the substance remelts constantly at 86° . We have here probably a case of dimorphism.

The picrate prepared from equivalent quantities of α -benzylindole and picric acid in methyl alcohol appeared in brick-red needles, melting at 115°.

Anal. Calcd. for C₂₁H₁₆O₇N₄: C, 57.78; H, 3.69. Found: C, 57.78; H, 3.63.

N-Methyl-\beta-benzylindole (VIII).—From the mother liquors on recrystallization of the indole (I) above, we obtained 0.2 g. of a substance melting at 61°. In one experiment where the reaction was carried out at 128° instead of at 180°, the yield of 61° compound was 30% of the theoretical. Analysis of the product gave: C, 86.97; H, 7.05. Calcd. for C₁₆H₁₅N: C, 86.84; H, 6.83.

2108

May, 1933

N-Methyl-\beta-benzylindole was synthesized as follows. A mixture of 8.5 g. of dihydrocinnamic aldehyde methyl phenylhydrazone (m. p. 52°) and 10 g. of fused zinc chloride was heated for ten minutes at 170–180°. The cooled mass was extracted with ether, the ethereal solution shaken first with concentrated potassium hydroxide solution, then with 5% hydrochloric acid. On evaporation 7.5 g. of oil remained which distilled in high vacuum at 170° (temp. of air-bath). The distillate was taken up in alcohol and the indole melting sharply at 61° crystallized from the solution in colorless needles. A mixed melting point with the product from aniline and the ketone (VII) showed no depression. The picrate from the equivalent quantities of the indole and picric acid in ethereal solution melted at 120–121°.

N-Methyl- α -benzylindole (IX).—3.5 g. of ketone (VII) was mixed with 1.5 g. of methylaniline hydrochloride and 10 g. of methylaniline, and heated for one hour at 190–200°. The cooled mass was treated with water, extracted with ether, and the ethereal extract shaken in portions with a total of 100 cc. of 3% hydrochloric acid. Evaporation of the ether left 3.5 g. of oil which almost completely distilled over at 170–180° (temp. of air-bath) and 0.05 mm., and crystallized completely on standing in a cool place; recrystallized from ether–petroleum ether, m. p. 65°.

Anal. Calcd. for C₁₆H₁₆N: C, 86.84; H, 6.83; N, 6.33. Found: C, 86.58; H, 7.25; N (Micro-Pregl), 6.66.

The picrate, which easily dissociates in alcoholic solution into the indole (IX) and picric acid, was prepared from equivalent quantities of the indole and acid in ethereal solution as brick red needles, m. p. 97° .

Anal. Calcd. for C₂₂H₁₈O₇N₄: C, 58.65; H, 4.03; N, 12.44. Found: C, 58.50; H, 3.96; N (Micro-Pregl), 12.49.

	1 ABI	EI			
Further products by method described	Formula	Vield, %	Corr. m. p., °C.	Calcd.	ses————Found
N-Methylanilinoacetyl-3,4-di-				C, 70.40	70.18
methoxyphenylacetonitrile	$C_{19}H_{20}O_{3}N_{2}$	69	110	Н, 6.20	5.98
				N, 8.64 (Micro	-Pregl) 8.60
α -N-Methylanilinoacetyl- α' -				C, 66.66	66.39
3,4-dimethoxyphenylacet-	$\mathrm{C_{19}H_{22}O_4N_2}$	50	156	H, 6.40	6.25
amide ^a				N, 8.20 (Micro	-Pregl) 8.20
α -N-Methylanilino- α' -3,4-di-					
methoxyphenylacetone	$C_{18}H_{21}O_3N$	79	79.5	N, 4.67 (Micro	o-Pregl) 4.68
α-N-Methylanilino-α'-3,4-di-				C. 68.77	68.87
methoxyphenylacetoxime	$C_{18}H_{22}O_{3}N_{2}$		120	H, 7.06	6.76
				N, 8.91 (Micro-Pregl) 9.17	
α -3,4-Dimethoxyphenylmethyl-				C, 76.38	76.45
indole (X)	$\mathrm{C}_{17}\mathrm{H}_{17}\mathrm{O}_{2}\mathrm{N}$	80	146	H, 6.41	6.55
				N, 5.24 (Micro	o-Pregl) 5.29
Picrate of (X)	$C_{23}H_{20}O_{9}N_{4}$		101		
N-Methyl-α-3,4-dimethoxy-				C, 76.66	76.45
methylindole (XI)	$\mathrm{C}_{18}\mathrm{H}_{19}\mathrm{O}_{2}\mathrm{N}$	90	96	H, 6.86	7.08
				N, 4.98 (Micro	o-Pregl) 5.02
Picrate of (XI)	$C_{24}H_{22}O_{9}N_{4}$		97		

TABLE I

^a This amide was prepared from 5 g. of the nitrile by leaving it to stand for twentyfour hours at room temperature with 60 cc. of concentrated hydrochloric acid and 20 cc. of glacial acetic acid. Along with the amide there was obtained about 1 g. of high melting material (214°).

Summary

 Four α-benzylindoles have been synthesized by a method based upon the reaction between α-arylamino ketones and arylamines.
In this connection a new type of ketone has been synthesized. WASHINGTON, D. C.
RECEIVED DECEMBER 2, 1932 PUBLISHED MAY 6, 1933

ind melting point with the production

Frances solution maked at 120 (13) N-Mathri-a-bankuladata $(1X) = 5 \times 6^{2}$ for or hereas (YH) was mixed with 1.5 $\times .6^{2}$ (10) Mathri-a-bankularia $(1X) = 5 \times 6^{2}$ for hereas (YH) was mixed with 1.5 $\times .6^{2}$ (10) The onder same was mathed with water, extracted with effert, and the makersal curvet kinken in portions with a total of 100 ec of 3% hydrochlorie and Even stick of air tails and 0.0×10^{2} at all of which about completely distilled over at 170-180° (temp, of air tails) and 0.0×10^{2} and expatallized completely on structing in a cool place recreation from efforts and 0.00×10^{2} and 0.00^{2} m and 0.00×10^{2} m and $0.00 \times 10^{$

14al Caled In CalibaN. C. 60.88; H. 9.88; N. 9.85. Frundt C. 26.58; I 7.25; N (Misso-Frent), 6.66.

The potent, where each despirate in according where in a close where the factor of the second rest in eithered the second was prepared from contracter quantifies of the factor and weld in eithered fution as brick red in when ins. in . W

Anel. Catch for Calladella, S. 6865 B, 4.03; M. 12.41. Pound: C. 58.50; Fr. 8.96; D (Micro-Fraul), 12.49.

6.76 (Micro-Pregl) 9.17		

ver hears at room temperature with 60 ce. of concentrated hydrochloric and and 20 ce i glacial aceila and Along with the amign there was obtained about 1 th of hig relifier maternal (214 ').